(BJ) BURTON JAMES



MILO 649

The Milo trundle bed is a contemporary low-profile piece featuring a sleek 6-inch track arm and a decorative wood base that slides out to reveal a trundle bed. Its modern design combines comfort and style, making it a great addition to any space.

STANDARD FEATURES

Spring Construction: Sinuous

Seat Cushion: Trillium Back Cushion: Trillium

Throw Pillows: See Schematics

OVERALL DIMENSIONS

BODY DETAILS

Overall Width: 91"
Overall Depth: 36"
Overall Height: 32"
Inside Width: 79"
Frame Height: 26"
Overall Depth: ± 64.5"

SEAT DETAILS

Seat Height: 18" Seat Depth: 29"

ARM/LEG DETAILS

Arm Width: 6"
Arm Height: 26"
Base Height: 1.75"

WOOD FINISH (Standard)	WOOD FINISH (Premium)*	SEAT CUSHION FILL
☐ Antique Brown	□ Linen	☐ Trillium (Standard)
☐ Cream	☐ Pearl	☐ Cloud 9*
☐ Cloud	☐ Sand	☐ Luxe Aire*
☐ Natural	☐ Ash	☐ Down Supreme*
☐ Sandalwood	☐ Putty	☐ Spring Down*
☐ Caramel	☐ Slate	
☐ French Walnut	☐ Shale	BACK CUSHION FILL
□ Old Oak	☐ Cavalier	☐ Trillium (Standard)
☐ Umber	☐ Rustic Gray	☐ Regalaire*
☐ Driftwood	☐ Regent	☐ Blend Down*
☐ Shadow	□ Zebra	☐ Down Supreme*
☐ Black Walnut	☐ Black Lacquer	_ bowiii dapreiiie
NAILHEAD FINISH*	NAILHEAD SPACING	SELF WELTING*
☐ French Natural	☐ Head-to-Head	□ Body
☐ Pewter	\square One On, One Off	☐ Seat/Back Cushions
☐ Nickel		
☐ Bright Gold	NAILHEAD LOCATION	CONTRAST WELTING*
☐ Antique Brass _	☐ Arms	□ Body
☐ Black Pearl	☐ Body/Base	☐ Seat/Back Cushions
☐ Bronze		
FABRIC PATTERN: _		
_		
CONTRAST WELT FABRIC PATTERN:		
CONTRAST WELT FABRIC COLOR:		

THROW PILLOWS

 $\hfill\Box$ Contrast Welting

☐ Flange / Mitered /

Trim COT

☐ Center Button

(EACH)*

□ Welting

^{*}Denotes Upcharge

BURTON JAMES MILO 649

AVAILABLE PIECES

(DRAWINGS NOT TO SCALE)

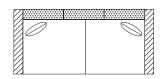
OTTOMANS/CHAIR/SOFAS



☐ #10 - CHAIR 37"W x 41"D

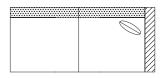


☐ #00 - OTTOMAN 33"W x 22"D



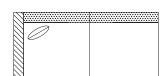
☐ #40 - GRAND SOFA 103"W x 41"D Includes 2 - 20" x 20" throw pillows





☐ #73 - RIGHT ARM FACING/ LEFT SIDE ARMLESS

96"W x 41"D Includes 1 – 20" x 20" throw pillow



LEFT ARM

☐ #63 - LEFT ARM FACING/ RIGHT SIDE ARMLESS 96"W x 41"D Includes 1 - 20" x 20" throw pillow



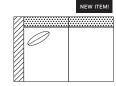
☐ #81 - 1-CUSHION ARMLESS 41"W x 41"D



☐ #82 - 2-CUSHION ARMLESS 66"W x 41"D



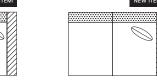
☐ #61 - LEFT ARM FACING/ RIGHT SIDE ARMLESS 50"W x 41"D Includes 1 - 20" x 20" throw pillow



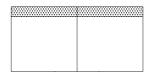
☐ #62 - LEFT ARM FACING/ RIGHT SIDE ARMLESS 72"W x 41"D Includes 1 - 20" x 20" throw pillow



☐ #71 - RIGHT ARM FACING/ LEFT SIDE ARMLESS 50"W x 41"D Includes 1 - 20" x 20" throw pillow



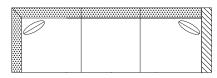
☐ #72 - RIGHT ARM FACING/ LEFT SIDE ARMLESS 72"W x 41"D Includes 1 - 20" x 20" throw pillow



ARMLESS

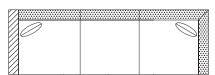
☐ #53 - 2-CUSHION ARMLESS 90"W x 41"D

CORNER/RIGHT ARM



☐ #34 - RIGHT ARM FACING/ LEFT SIDE CORNER 137"W x 41"D Includes 2 - 20" x 20" throw pillows

CORNER/LEFT ARM



☐ #24 - LEFT ARM FACING/ RIGHT SIDE CORNER 137"W x 41"D Includes 2 – 20" x 20" throw pillows

CORNER



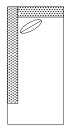
☐ #41 - CORNER 41"W x 41"D Includes 1 – 20" x 20" throw pillow

CHAISE

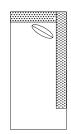
BUMPER OTTOMAN



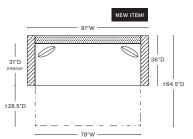
☐ #88 - BUMPER OTTOMAN 41"W x 45"D



☐ #99 - LEFT FACING **BUMPER CHAISE** 97"W x 41"D Includes 1 - 20" x 20" throw pillow



☐ #89 - RIGHT FACING **BUMPER CHAISE** 97"W x 41"D Includes 1 - 20" x 20" throw pillow



BED

#36 - TRUNDLE BED 91"W x 36"D Includes 2 – 20" x 20" throw pillows