BURTON JAMES



MILO 649

The Milo contemporary sofa features 6" track arms and a decorative wood base that extends beyond the upholstered frame, creating a sleek, modern look.

STANDARD FEATURES

Spring Construction: Sinuous

Seat Cushion: Trillium Back Cushion: Trillium

Throw Pillows: See Schematics

OVERALL DIMENSIONS

BODY DETAILS

Overall Width: 103" Overall Depth: 41" Overall Height: 32" Frame Height: 26"

SEAT DETAILS

Seat Height: 18" Seat Depth: 24"

ARM/LEG DETAILS

Arm Width: 6" Arm Height: 26" Base Height: 1.75"

WOOD FINISH (Standard)	WOOD FINISH (Premium)*	SEAT CUSHION FILL
☐ Antique Brown	☐ Linen	☐ Trillium (Standard)
☐ Cream	☐ Pearl	☐ Cloud 9*
☐ Cloud	☐ Sand	☐ Luxe Aire*
☐ Natural	☐ Ash	☐ Down Supreme*
☐ Sandalwood	☐ Putty	☐ Spring Down*
☐ Caramel	☐ Slate	
☐ French Walnut	☐ Shale	BACK CUSHION FILL
□ Old Oak	☐ Cavalier	☐ Trillium (Standard)
☐ Umber	☐ Rustic Gray	☐ Regalaire*
☐ Driftwood	☐ Regent	☐ Blend Down*
☐ Shadow	□ Zebra	☐ Down Supreme*
□ Black Walnut	☐ Black Lacquer	
NAILHEAD FINISH*	NAILHEAD SPACING	SELF WELTING*
☐ French Natural	☐ Head-to-Head	□ Body
☐ Pewter	\square One On, One Off	☐ Seat/Back Cushions
□ Nickel		
☐ Bright Gold	NAILHEAD LOCATION	CONTRAST WELTING*
☐ Antique Brass☐ Black Pearl	☐ Arms-Front Panel	□ Body
	☐ Body/Base	☐ Seat/Back Cushions
☐ Bronze	,	
FABRIC PATTERN:		
FABRIC COLOR:		
CONTRAST WELT FA	ABRIC PATTERN:	
CONTRAST WELT FA	ABRIC COLOR:	
*Denotes Uncharge		

THROW PILLOWS

☐ Contrast Welting

☐ Flange / Mitered / Trim COT ☐ Center Button

(EACH)*

□ Welting

MILO 649

BURTON JAMES

AVAILABLE PIECES

(DRAWINGS NOT TO SCALE)

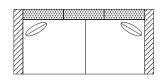
OTTOMANS/CHAIR/SOFAS



☐ #10 - CHAIR 37"W x 41"D

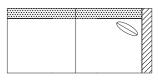


☐ #00 - OTTOMAN 33"W x 22"D

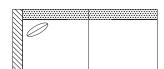


#40 - GRAND SOFA 103"W x 41"D Includes 2 - 20" x 20" throw pillows





#73 - RIGHT ARM FACING/ LEFT SIDE ARMLESS 96"W x 41"D Includes 1 - 20" x 20" throw pillow



LEFT ARM

#63 - LEFT ARM FACING/ RIGHT SIDE ARMLESS 96"W x 41"D Includes 1 - 20" x 20" throw pillow



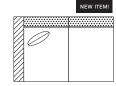
#81 - 1-CUSHION ARMLESS 41"W x 41"D



#82 - 2-CUSHION ARMLESS 66"W x 41"D



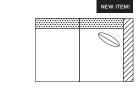
#61 - LEFT ARM FACING/ RIGHT SIDE ARMLESS 50"W x 41"D Includes 1 - 20" x 20" throw pillow



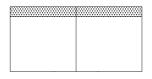
#62 - LEFT ARM FACING/ RIGHT SIDE ARMLESS 72"W x 41"D Includes 1 - 20" x 20" throw pillow



#71 - RIGHT ARM FACING/ LEFT SIDE ARMLESS 50"W x 41"D Includes 1 - 20" x 20" throw pillow



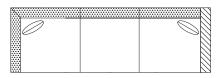
#72 - RIGHT ARM FACING/ LEFT SIDE ARMLESS 72"W x 41"D Includes 1 - 20" x 20" throw pillow



ARMLESS

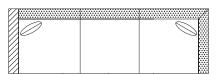
☐ #53 - 2-CUSHION ARMLESS 90"W x 41"D

CORNER/RIGHT ARM



#34 - RIGHT ARM FACING/ LEFT SIDE CORNER 137"W x 41"D Includes 2 - 20" x 20" throw pillows

CORNER/LEFT ARM



#24 - LEFT ARM FACING/ RIGHT SIDE CORNER 137"W x 41"D Includes 2 - 20" x 20" throw pillows

CORNER




#41 - CORNER
41"W x 41"D
Includes 1 - 20" x 20"
throw pillow

CHAISE

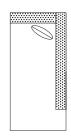
BUMPER OTTOMAN



#88 - BUMPER OTTOMAN 41"W x 45"D

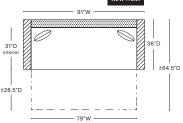


#99 - LEFT FACING BUMPER CHAISE 97"W x 41"D Includes 1 - 20" x 20" throw pillow



#89 - RIGHT FACING BUMPER CHAISE 97"W x 41"D Includes 1 - 20" x 20" throw pillow

BED



#36 - TRUNDLE BED
91"W x 36"D
Includes 2 - 20" x 20" throw pillows