# BJ BURTON JAMES



### **AUDREY 905**

The Audrey chair, mid-scale in size, showcases gracefully curving arms and elegant high wood legs, blending timeless design with modern sophistication.

### STANDARD FEATURES

Spring Construction: Sinuous

Seat Cushion: Cloud 9
Back Cushion: Blend Down
Wood Finish: Standard
1/4" Self-Welted Arm/Body

### **OVERALL DIMENSIONS**

**BODY DETAILS** 

Overall Width: 35"
Overall Depth: 39"
Overall Height: 36"

Frame Height: 33"

**SEAT DETAILS** 

Seat Height: 19" Seat Depth: 22"

ARM/LEG DETAILS

Arm Width: 6"
Arm Height: 27"
Leg Height: 5"

WOOD FINISH (Standard)	WOOD FINISH (Premium)*	SEAT CUSHION FILL
☐ Antique Brown	□ Linen	☐ Cloud 9 (Standard)
☐ Cream	☐ Pearl	☐ Luxe Aire*
☐ Cloud	☐ Sand	☐ Down Supreme*
☐ Natural	☐ Ash	☐ Spring Down*
☐ Sandalwood	☐ Putty	☐ Trillium*
☐ Caramel	☐ Slate	
☐ French Walnut	☐ Shale	BACK CUSHION FILL
☐ Old Oak	☐ Cavalier	☐ Blend Down
☐ Umber	☐ Rustic Gray	(Standard)
☐ Driftwood	☐ Regent	☐ Down Supreme*
☐ Shadow	□ Zebra	☐ Regalaire*
☐ Black Walnut	☐ Black Lacquer	☐ Trillium*
NAILHEAD FINISH*	NAILHEAD	WELTING*
	SPACING	□ 1/4" Body Self-Welt
☐ French Natural	☐ Head-to-Head	☐ 1/4" Body Contrast Welt
☐ Pewter	$\square$ One On, One Off	·
☐ Nickel	NAILHEAD	
☐ Bright Gold	LOCATION	

☐ Body/Base

FABRIC PATTERN: \_\_

FABRIC COLOR:\_\_\_

☐ Antique Brass

☐ Black Pearl

☐ Bronze

CONTRAST WELT FABRIC PATTERN: \_\_\_\_
CONTRAST WELT FABRIC COLOR: \_\_\_\_

<sup>\*</sup>Denotes Upcharge

## **AVAILABLE PIECES**

(DRAWINGS NOT TO SCALE)

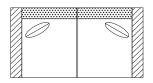
#### OTTOMANS/CHAIR/SOFAS



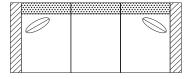
☐ #00C - OTTOMAN 31"W x 22"D



☐ #10 - CHAIR 35"W x 39"D

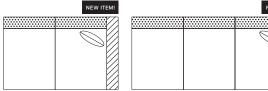


☐ #22 - SMALL SOFA 74"W x 39"D Includes 2 – 12" x 21" throw pillows



☐ #30 - SOFA 87"W x 39"D Includes 2 – 12" x 21" throw pillows

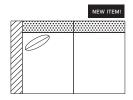
### **RIGHT ARM**




#72 - RIGHT ARM FACING/ LEFT SIDE ARMLESS 56"W x 39"D Includes 1 – 20" x 20" throw pillow

#73 - RIGHT ARM FACING/ LEFT SIDE ARMLESS 81"W x 39"D Includes 1 – 20" x 20" throw pillow

# LEFT ARM

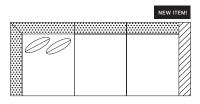


☐ #62 - LEFT ARM FACING/ RIGHT SIDE ARMLESS 56"W x 39"D Includes 1 – 20" x 20" throw pillow



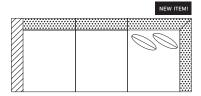
☐ #63 - LEFT ARM FACING/ RIGHT SIDE ARMLESS 81"W x 39"D Includes 1 – 20" x 20" throw pillow

### CORNER/RIGHT ARM



#33 - RIGHT ARM FACING/ LEFT SIDE CORNER 95"W x 39"D Includes 2 – 20" x 20" throw pillows

### CORNER/LEFT ARM



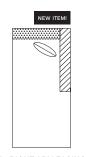
#23 - LEFT ARM FACING/ RIGHT SIDE CORNER 95"W x 39"D Includes 2 – 20" x 20" throw pillows

# CORNER

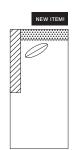


 $\square$  #41 - CORNER 39"W x 39"D Includes 1 - 20" x 20" throw pillow

### CHAISE

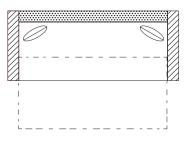


#64 - RIGHT ARM FACING/ LEFT SIDE ARMLESS 30"W x 71"D Includes 1 - 20" x 20" throw pillow



☐ #74 - LEFT ARM FACING/ RIGHT SIDE ARMLESS 30"W x 71"D Includes 1 - 20" x 20" throw pillow

### **TRUNDLE BED**



 $\square$  #36 - TRUNDLE BED 91"W x 39"D Includes 2 - 12" x 21" throw pillows