# **BURTON JAMES**



### **TEDDY 427**

The Teddy transitional split track arm sectional features welted seats and backs, complemented by a substantial wood base and inset tapered block legs.

#### STANDARD FEATURES

Spring Construction: Sinuous Seat Cushion: Cloud 9

Back Cushion: Blend Down Throw Pillows: See Schematics 1/4" Self-Welted Seats/Back/Arm

#### **OVERALL DIMENSIONS**

#### **BODY DETAILS**

Overall Depth: 39" Overall Height: 36"

Frame Height: 34"

#### **SEAT DETAILS**

Seat Height: 19"

Seat Depth: 24"

#### ARM/LEG DETAILS

Arm Width: 7.5" Arm Height: 26" Base Height: 5"

WOOD FINISH
(Standard)

- ☐ Antique Brown
- ☐ Cream
- ☐ Cloud □ Natural
- ☐ Sandalwood
- ☐ Caramel
- ☐ French Walnut
- ☐ Old Oak
- ☐ Umber
- ☐ Driftwood
- ☐ Shadow
- ☐ Black Walnut

#### **NAILHEAD** FINISH\*

- ☐ French Natural
- ☐ Pewter
- ☐ Nickel
- ☐ Bright Gold ☐ Antique Brass
- ☐ Black Pearl
- ☐ Bronze

#### WOOD FINISH

(Premium)\*

- ☐ Linen ☐ Pearl
- ☐ Sand
- ☐ Ash
- ☐ Putty
- ☐ Slate
- ☐ Shale
- ☐ Cavalier
- ☐ Rustic Gray
- ☐ Regent
- □ Zebra
- ☐ Black Lacquer

#### **NAILHEAD SPACING**

- ☐ Head-to-Head
  - ☐ One On, One Off

#### **NAILHEAD** LOCATION

☐ Body/Base

#### SEAT **CUSHION FILL**

- ☐ Cloud 9 (Standard)
- ☐ Luxe Aire\*
- ☐ Down Supreme\*
- ☐ Spring Down\*
- ☐ Trillium\*

#### BACK **CUSHION FILL**

- ☐ Blend Down (Standard)
- ☐ Regalaire\*
- ☐ Down Supreme\*
- ☐ Trillium\*

#### CONTRAST WELTING\*

- ☐ Body
- ☐ Back/Seat Cushion

CONTRAST WELT FABRIC PATTERN: \_

CONTRAST WELT FABRIC COLOR: \_

FABRIC PATTERN: FABRIC COLOR:

<sup>\*</sup>Denotes Upcharge

TEDDY 427 BURTON JAMES

### **AVAILABLE PIECES**

(DRAWINGS NOT TO SCALE)

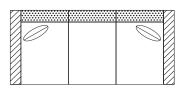
#### OTTOMANS/CHAIR/SOFAS



#10 - CHAIR 39"W x 39"D

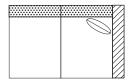


☐ #00 - OTTOMAN 30"W x 30"D

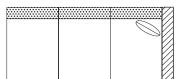


#30 - SOFA
90"W x 39"D
Includes 2 - 20" x 20" throw pillows

#### RIGHT ARM

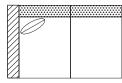


#72 - RIGHT ARM FACING/ LEFT SIDE ARMLESS 57.5"W x 39"D Includes 1 - 20" x 20" throw pillow

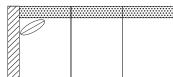


#73 - RIGHT ARM FACING/ LEFT SIDE ARMLESS 82.5"W x 39"D Includes 1 - 20" x 20" throw pillow

## LEFT ARM




#62 - LEFT ARM FACING/ RIGHT SIDE ARMLESS 57.5"W x 39"D Includes 1 - 20" x 20" throw pillow




#63 - LEFT ARM FACING/ RIGHT SIDE ARMLESS 82.5"W x 39"D Includes 1 - 20" x 20" throw pillow

#### ARMLESS

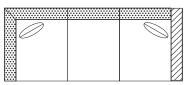


#82 - 2-CUSHION ARMLESS 50"W x 39"D



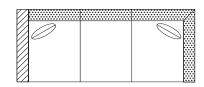
#53 - 3-CUSHION ARMLESS 75"W x 39"D

#### CORNER/RIGHT ARM



#33 - RIGHT ARM FACING/ LEFT SIDE CORNER 96.5"W x 39"D Includes 2 - 20" x 20" throw pillows

#### CORNER/LEFT ARM



#23 - LEFT ARM FACING/ RIGHT SIDE CORNER 96.5"W x 39"D Includes 2 - 20" x 20" throw pillows

#### BUMPER OTTOMAN

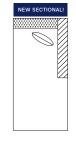


#88 - BUMPER OTTOMAN 25"W x 43"D

#### CORNER

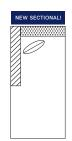


#41 - CORNER 39"W x 39"D Includes 1 - 20" x 20" throw pillow



#64 - RIGHT ARM FACING/ LEFT SIDE ARMLESS 39"W x 82"D Includes 1 - 20" x 20" throw pillow

### CHAISE



#74 - LEFT ARM FACING/ RIGHT SIDE ARMLESS 39"W x 82"D Includes 1 - 20" x 20" throw pillow