# (BJ) BURTON JAMES



### **TEDDY 427**

The Teddy transitional split track arm chair features a welted seat and back, complemented by a substantial wood base and inset tapered block legs.

#### STANDARD FEATURES

Spring Construction: Sinuous

Seat Cushion: Cloud 9
Back Cushion: Blend Down
Wood Finish: Standard

1/4" Self-Welted Body/Seat/Back

#### **OVERALL DIMENSIONS**

**BODY DETAILS** 

Overall Width: 39"

Overall Depth: 39"

Overall Height: 36"

Frame Height: 34"

SEAT DETAILS

Seat Height: 19"

Seat Depth: 24"

ARM/LEG DETAILS

Arm Width: 7.5"

Arm Height: 26"

Base Height: 5"

WOOD FINISH	WC
(Standard)	(Pr

☐ Antique Brown

 $\square$  Cream

☐ Cloud

□ Natural□ Sandalwood

☐ Caramel

☐ French Walnut

☐ Old Oak

☐ Umber

- Offiber

 $\ \square \ \mathsf{Driftwood}$ 

☐ Shadow

NAILHEAD

FINISH\*

☐ Pewter

☐ Nickel

☐ Bright Gold

☐ Black Pearl

☐ Bronze

☐ Antique Brass

☐ Black Walnut

☐ French Natural

# WOOD FINISH

(Premium)\*

☐ Linen☐ Pearl

☐ Sand

☐ Ash

☐ Putty
☐ Slate

☐ Shale

□ Cavalier□ Rustic Gray

☐ Rustic Gi

□ Kegent
□ Zebra

☐ Black Lacquer

# NAILHEAD SPACING

☐ Head-to-Head

☐ One On, One Off

NAILHEAD LOCATION

☐ Body/Base

# SEAT

☐ Cloud 9 (Standard)

☐ Luxe Aire\*

**CUSHION FILL** 

☐ Down Supreme\*

☐ Spring Down\*

☐ Trillium\*

## BACK

CUSHION FILL

☐ Blend Down (Standard)

☐ Regalaire\*

☐ Down Supreme\*

☐ Trillium\*

# CONTRAST WELTING\*

□ Body

☐ Seat/Back

FABRIC COLOR:\_

CONTRAST WELT FABRIC PATTERN: \_

CONTRAST WELT FABRIC COLOR: \_

\*Denotes Upcharge

FABRIC PATTERN: \_\_\_\_\_

**BURTON JAMES TEDDY 427** 

## **AVAILABLE PIECES**

(DRAWINGS NOT TO SCALE)

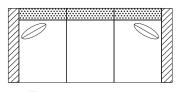
#### OTTOMANS/CHAIR/SOFAS



☐ #10 - CHAIR 39"W x 39"D

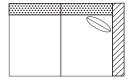


 $\square$  #00 - OTTOMAN 30"W x 30"D

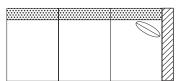


☐ #30 - SOFA 90"W x 39"D Includes 2 - 20" x 20" throw pillows

#### RIGHT ARM

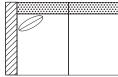


☐ #72 - RIGHT ARM FACING/ LEFT SIDE ARMLESS 57.5"W x 39"D Includes 1 – 20" x 20" throw pillow

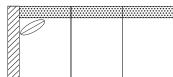


#73 - RIGHT ARM FACING/ LEFT SIDE ARMLESS 82.5"W x 39"D Includes 1 - 20" x 20" throw pillow

LEFT ARM



☐ #62 - LEFT ARM FACING/ RIGHT SIDE ARMLESS 57.5"W x 39"D Includes 1 - 20" x 20" throw pillow




☐ #63 - LEFT ARM FACING/ RIGHT SIDE ARMLESS 82.5"W x 39"D Includes 1 - 20" x 20" throw pillow

#### **ARMLESS**

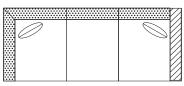


☐ #82 - 2-CUSHION ARMLESS 50"W x 39"D



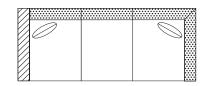
☐ #53 - 3-CUSHION ARMLESS 75"W x 39"D

#### CORNER/RIGHT ARM



☐ #33 - RIGHT ARM FACING/ LEFT SIDE CORNER 96.5"W x 39"D Includes 2 - 20" x 20" throw pillows

#### CORNER/LEFT ARM



#23 - LEFT ARM FACING/ RIGHT SIDE CORNER 96.5"W x 39"D Includes 2 – 20" x 20" throw pillows

#### **BUMPER** OTTOMAN



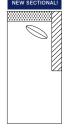
☐ #88 - BUMPER OTTOMAN 25"W x 43"D

#### CORNER



☐ #41 - CORNER 39"W x 39"D Includes 1 - 20" x 20" throw pillow

CHAISE



☐ #64 - RIGHT ARM FACING/ LEFT SIDE ARMLESS 39"W x 82"D Includes 1 – 20" x 20" throw pillow

☐ #74 - LEFT ARM FACING/ RIGHT SIDE ARMLESS 39"W x 82"D Includes 1 – 20" x 20" throw pillow