# (BJ) BURTON JAMES



# **ESSEX 3903**

The Essex classic sectional series features key arms and block tapered legs for a timeless look. Optional nailhead details are available for an additional charge.

# STANDARD FEATURES

Spring Construction: Sinuous

Seat Cushion: Cloud 9

Back Cushion: Down Supreme Throw Pillows: See Schematics

# **OVERALL DIMENSIONS**

**BODY DETAILS** 

Overall Depth: 40" Overall Height: 36" Frame Height: 33"

SEAT DETAILS

Seat Height: 19" Seat Depth: 22"

ARM/LEG DETAILS

Arm Width: 8"

Arm Height: 25"

Leg Height: 3"

SEE AVAILABLE PIECES ON BACK

WOOD FINISH (Standard)	WOOD FINISH (Premium)*	SEAT CUSHION FILL
☐ Cream	☐ Linen	☐ Cloud 9 (Standard)
☐ Milk	☐ Pearl	☐ Luxe Aire*
☐ Cloud	☐ Sand	☐ Down Supreme*
☐ Natural	☐ Ash	☐ Spring Down*
☐ Sandalwood	☐ Putty	☐ Trillium*
☐ Caramel	☐ Slate	BACK CUSHION FILL  Down Supreme (Standard)
☐ French Walnut	☐ Shale	
□ Old Oak	☐ Cavalier	
☐ Umber	☐ Rustic Gray	□ Blend Down*
☐ Driftwood	☐ Regent	☐ Regalaire*
☐ Shadow	□ Zebra	☐ Trillium*
☐ Black Walnut	☐ Black Lacquer	
NAILHEAD FINISH*	NAILHEAD SPACING	NAILHEAD LOCATION
☐ French Natural	☐ Head-to-Head	☐ Arms
☐ Pewter	$\square$ One On, One Off	☐ Body/Base
☐ Nickel	SELF	LF CONTRAST
☐ Bright Gold	WELTING*	WELTING*
☐ Antique Brass	☐ 1/4" Arm	☐ 1/4" Arm
☐ Black Pearl	☐ 1/8" Seat/Body	☐ 1/8" Seat/Body
☐ Bronze	☐ 1/4" Arm	☐ 1/4" Arm
	☐ 1/8" Seat/Body	☐ 1/8" Seat/Body
FABRIC PATTERN: _		
FABRIC COLOR:		
FABRIC COLOR:		

<sup>\*</sup>Denotes Upcharge

# **AVAILABLE PIECES**

(DRAWINGS NOT TO SCALE)

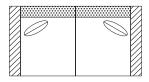
#### OTTOMANS/CHAIR/SOFAS



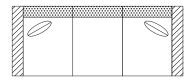
☐ #10 - CHAIR 39"W x 40"D



☐ #00 - OTTOMAN 27"W x 22"D



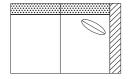
#22 - SMALL SOFA 84"W x 40"D Includes 2 - 20" x 20" throw pillows



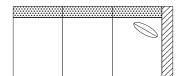
☐ #30 - SOFA 97"W x 40"D Includes 2 – 20" x 20" throw pillows

LEFT ARM

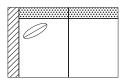
#### **RIGHT ARM**



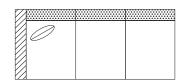
☐ #72 - RIGHT ARM FACING/ LEFT SIDE ARMLESS 62"W x 40"D Includes 1 – 20" x 20" throw pillow



☐ #73 - RIGHT ARM FACING/ LEFT SIDE ARMLESS 89"W x 40"D Includes 1 - 20" x 20" throw pillow

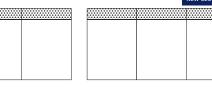


☐ #62 - LEFT ARM FACING/ RIGHT SIDE ARMLESS 62"W x 40"D Includes 1 - 20" x 20" throw pillow

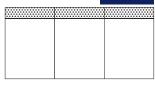


☐ #63 - LEFT ARM FACING/ RIGHT SIDE ARMLESS 89"W x 40"D Includes 1 - 20" x 20" throw pillow

# **ARMLESS**

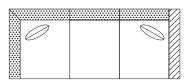


☐ #82 - 2-CUSHION ARMLESS 54"W x 40"D



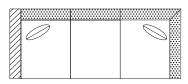
☐ #53 - 3-CUSHION ARMLESS 81"W x 40"D

# **CORNER/RIGHT ARM**



☐ #33 - RIGHT ARM FACING/ LEFT SIDE CORNER 102"W x 40"D Includes 2 - 20" x 20" throw pillows

# CORNER/LEFT ARM



☐ #23 - LEFT ARM FACING/ RIGHT SIDE CORNER 102"W x 40"D Includes 2 - 20" x 20" throw pillows

#### CHAISE

## **BUMPER OTTOMAN**



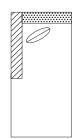
#88 - BUMPER OTTOMAN 40"W x 40"D

## CORNER



☐ #41 - CORNER 40"W x 40"D Includes 1 – 20" x 20" throw pillow

☐ #64 - RIGHT ARM FACING/ LEFT SIDE ARMLESS 35"W x 70"D Includes 1 - 20" x 20" throw pillow



☐ #74 - LEFT ARM FACING/ RIGHT SIDE ARMLESS 35"W x 70"D Includes 1 - 20" x 20" throw pillow